

#### **DOMINATORPLUS**

# G3127 Solid Top Boiling Table

### Key features

- · Solid top model with removable bullseye
  - Can deliver heat up to 400°C when required
- 18mm thick cast iron solid top
  - Robust and hard-wearing, enough to perform in tough
- Graduated heat across the cooking surface
  - Move pans to suit what you're cooking
- Mounted upon open stand
  - Under shelf provides useful storage space
- · Laser-etched control icons
  - Permanent, indelible markings

#### Accessories

- Fully integrated extended flue
- Splashplate and plateshelf (not for use with extended flue)
- Factory fitted, adjustable castors
- · Fixed installation kit


#### Similar Models

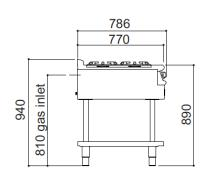
- G9081 solid top boiling top
- G3107 solid top oven range

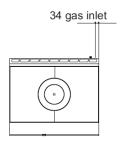
#### **DOMINATORPLUS**

### G3127

# Solid Top Gas Boiling Table







Unit on castors is the same hob height

Measurements in mm

#### Installation notes

Adequate ventilation must be provided to supply sufficient fresh air for combustion and to allow easy removal of any such products that may present a risk to health. Please consult current legislation for details that relate to specific locations.

Install unit on a level, fireproof surface in a well-lit, draught free position. If floor is made of a combustible material, local fire requirements must be checked to ensure compliance.

A clearance of 150mm should be observed between appliance and any combustible wall.

## Specification details

Total rating (natural and propane - kW - Nett)		10.2
Total rating (natural and propane - btu/hr - gross)		38,300
Inlet size (natural and propane)		3/4" BSP
Flow rate - natural (m³/hr)		1.10
Flow rate - propane (kg/hr)		0.80
Inlet pressure (natural and propane - mbar)		20 / 37
Operating pressure (natural and propane - mbar)		15 / 37
Hob burner rating * (natural and propane - kW)		10.2
Hob burner rating * (natural and propane - btu/hr)		38,300
Weight (kg)		103
Packed weight (kg)		116
Packed dimensions (w x d x h - mm)		1000 x 1000 x 600
GTIN numbers		
Nat Gas (castors)	LPG (feet)	LPG (castors)
	ne - btu/hr - gross)  pane - mbar) d propane - mbar) d propane - kW) d propane - btu/hr)  mm)  GTIN n	ne - btu/hr - gross)  pane - mbar) d propane - mbar) d propane - kW) d propane - btu/hr)  mm)  GTIN numbers