



EB3FX/HC/PB - Lincat
FilterFlow FX Countertop Combined Water
Boiler & Chiller with Push
Button Dispense - W 250
mm - 3.0 kW

The FilterFlow Combined Water Boiler and Chiller exists because we don't believe you should have to use two different appliances in July and January - it provides hot and cold water on tap, 24/7.

- Convenient push button operation, ideal for front of house and self service
- Filtered chilled and hot water on tap 24 hours a day, space saving and economic - no need for a separate boiler and chiller
- Narrow 250mm footprint saves valuable counter space without compromising capacity or performance
- Built-in water filtration system improves water quality and reduces scale build-up. High volume, easy change FilterFlow cartridge
- Easily operated from a large, colour touchscreen display. Menu navigation is quick and easy with the temperature and timer simple to adjust
- Enhanced diagnostics identify possible causes. The on screen diagnostic information will enable the engineer to identify the parts needed and repair your water boiler at first visit

Specifications Summary **Power and Performance Brand** Total Power kW 3.0 Range FilterFlow Temperature Range °C <11[Cold]; 70-98[Hot] Series FX Counter-top Boiler **IP Rating Power Type** Electric **Hourly Output Litres** 12 [Cold]; 28 [Hot] Unit Type **Hourly Output Cups** 60 [Cold]; 140 [Hot] Counter-top Available in UK Only **Temperature Control** Electronic No **UK Warranty** 2 Years Parts and Labour Warranty **Export Warranty** Contact your local dealer **GTIN** 5056105118237 **Key Specifications** Capacity **Hot and Cold Water Output** Refrigerant Type R134a Yes Outlet Push Button [Twin Spout] **Rapid Draw Off Litres** 5.0[Hot] Dispense Lock **Rapid Draw Off Cups WRAS Approved Capacity Litres** Yes 7.0 **Weights and Dimensions Supply Connections** Unit Height (External) mm Requires Installation 595 No Unit Width (External) mm 250 **Requires Electrical Supply** Unit Depth (External) mm 570 **UK 3 Pin Plug** Yes Net Weight Kg **Requires Hardwiring** 24.8 No **Electrical Supply Rating Watts** 3,000 Single Phase Amps 13

Single Phase Voltage

Water Connection

Water Connection Pressure Bar

230

3/4"

2.0-7.0



Shipping

Packed Weight Kg31.7Packed Height cm88Packed Width cm65Packed Depth cm38

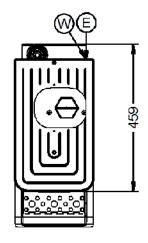
Available Accessories

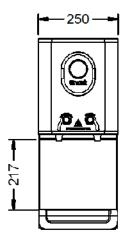
DP10 DESCALER POWDER

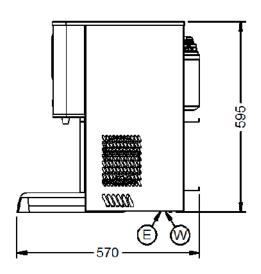
FC04 Filter Cartridge for Lincat FilterFlow Water Boiler

PI36 INLET CONNECTION HOSE EB

Technical Picture













Lincat Limited

Whisby Road,

Lincoln, LN6 3QZ,

United Kingdom

Company No: 2175448

A member company of

Customer Care

Tel: +44 1522 875500

Email: care@lincat.co.uk

Export Customers

Tel: +44 1522 875536

Email: export@lincat.co.uk

Opening Hours

Monday - Friday:

8.30am - 5pm

Product Code: EB3FX/HC/PB Page Number: 3 Print Date: 18/01/2021