

### DOMINATORPLUS

E3101 Three Hotplate Oven Range

#### Key features

- Full depth heavy duty cast iron hotplates
   Allows multiple cooking positions
- Independently controlled hotplates
  Use hotplates same way as you would a solid top
- Full width, removable drip tray - Easy to remove and keep clean
- Vitreous enamelled oven chamber - Easy to clean and to keep clean
- Wide oven temperature range of 100 250°C
   Ideal to prepare a wide variety of food
- Twin oven doors with individual catches
   Retains heat within the oven chamber
- Oven has 5 shelf positions and allows 2 shelf cooking
   Versatile, ideal for a wide range of menu items
- Low profile door handles
  Reduces intrusion into work space
- Laser-etched control icons
   Permanent, indelible markings

#### Accessories

- Fully integrated extended flue
- Splashplate and plateshelf (not for use with extended flue)
- Oven shelf
- Factory fitted, adjustable castors
- Fixed installation kit

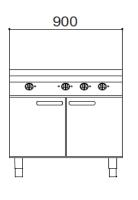
#### Similar Models

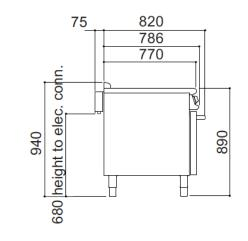
- E3101D 3HP oven range with drop down door
- E3101 4HP oven range
- E3101 OTC 3HP fan-assisted oven range
- E9184 4HP oven range

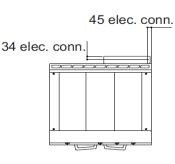


# DOMINATORPLUS Three Hotplate Oven Range

Measurements in mm







Unit on castors is the same hob height

## Specification details

Electrical rating (kW)	14.1	
Electrical supply voltage	400V 3N~	
Minimum electrical supply 400V 3N~ (A)	32	
Electrical current split (A)	L1: 14 L2: 28 L3: 22	
Hotplate rating (kW)	3.2 x 3	
Total oven element rating (kW)	5	
Oven dimensions (w x d x h - mm)	700 x 535 x 430	
Oven shelf (w x d - mm)	700 x 535	
Gastronorm compatibility	2/1	
Weight (kg)	154	
Packed weight (kg)	172	
Packed dimensions (w x d x h - mm)	1000 x 1000 x 1100	
GTIN numbers	On feet	On castors

#### Installation notes

Adequate ventilation must be provided to supply sufficient fresh air and to allow easy removal of any such products that may present a risk to health. Please consult current legislation for details that relate to specific locations.

Install unit on a level, fireproof surface in a well-lit position. If floor is made of a combustible material, local fire requirements must be checked to ensure compliance.

A clearance of 150mm should be observed between appliance and any combustible wall.

