

DOMINATORPLUS

E3101D Four Hotplate Oven Range

Key features

- · Two full depth rectangular hotplates and two fastheating circular hotplates
 - Allows multiple cooking positions
- Independently controlled hotplates
 - Provides flexibility to chef
- Full width, removable drip tray
 - Easy to remove and keep clean
- · Vitreous enamelled oven chamber
 - Easy to clean and to keep clean
- Wide oven temperature range of 100 250°C
 - Ideal to prepare a wide variety of food
- Drop down oven door with 90° position hinge
 - Quick access to load and unload oven
- Oven has 5 shelf positions and allows 2 shelf cooking
 - Versatile, ideal for a wide range of menu items
- · Laser-etched control icons
 - Permanent, indelible markings

Accessories

- · Fully integrated extended flue
- · Splashplate and plateshelf (not for use with extended flue)
- Oven shelf
- Factory fitted, adjustable castors
- Fixed installation kit

Similar Models

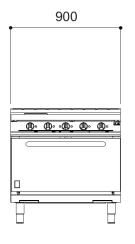
- E3101D 4HP oven range with drop down door
- E3101D 3HP oven range with drop down door
- E3101 OTC 4HP fan-assisted oven range
- E9184 4HP oven range

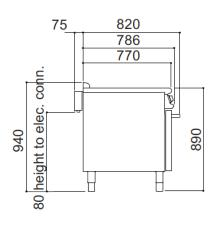


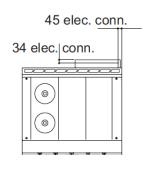
DOMINATORPLUS

E3101D 4HP

Four Hotplate Oven Range







Unit on castors is the same hob height

Measurements in mm

Specification details

Electrical rating (kW)	15.4	
Electrical supply voltage	400V 3N~	
Minimum electrical supply 400V 3N~ (A)	32	
Electrical current split (A)	L1: 22 L2: 22 L3: 22	
Hotplate rating (kW)	3.2 x 2 / 2 x 2	
Total oven element rating (kW)	5	
Oven dimensions (w x d x h - mm)	700 x 535 x 430	
Oven shelf (w x d - mm)	700 x 535	
Gastronorm compatibility	2/1	
Weight (kg)	155	
Packed weight (kg)	173	
Packed dimensions (w x d x h - mm)	1000 x 1000 x 1100	
GTIN numbers	On feet	On castors

Installation notes

Adequate ventilation must be provided to supply sufficient fresh air and to allow easy removal of any such products that may present a risk to health. Please consult current legislation for details that relate to specific locations.

Install unit on a level, fireproof surface in a well-lit position. If floor is made of a combustible material, local fire requirements must be checked to ensure compliance.

A clearance of 150mm should be observed between appliance and any combustible wall.

